

Disclaimer

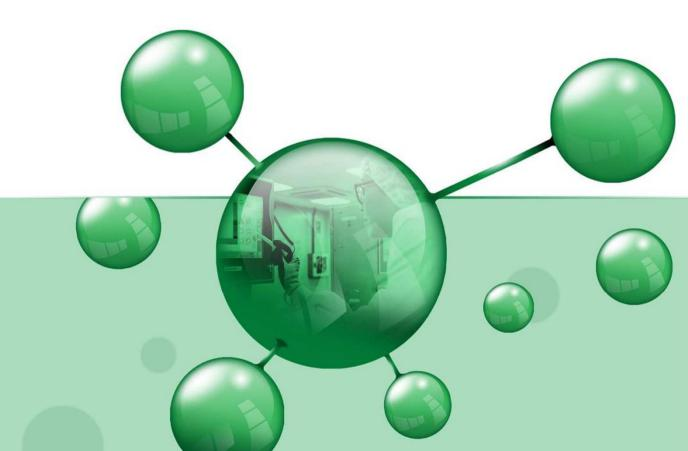


- This Presentation has been prepared by Laboratorios Farmacéuticos Rovi, S.A. (the "Company") and comprises the slides for a presentation concerning the Company and its subsidiaries (the "Group"). For the purposes of this disclaimer, "Presentation" means this document, its contents or any part of it, any oral presentation, any question or answer session and any written or oral material discussed or distributed during the Presentation meeting or otherwise in connection with it.
- This Presentation does not constitute or form part of, and should not be construed as, any offer to sell or issue or invitation to purchase or subscribe for, or any solicitation of any offer to purchase or subscribe for, any securities of the Company, nor shall it or any part of it nor the fact of its distribution form the basis of, or be relied on in connection with, any contract or investment decision.
- The information contained in this Presentation does not purport to be comprehensive. None of the Company, its respective subsidiaries or affiliates, or its or their respective directors, officers, employees, advisers or agents accepts any responsibility or liability whatsoever for, or makes any representation or warranty, express or implied, as to the truth, fullness, accuracy or completeness of the information in this Presentation (or whether any information has been omitted from the Presentation) or any other information relating to the Group, whether written, oral or in a visual or electronic form, and howsoever transmitted or made available or for any loss howsoever arising from any use of this Presentation or its contents or otherwise arising in connection therewith. Each of such persons accordingly disclaims all and any liability whatsoever, whether arising in tort, contract or otherwise in respect of this Presentation or any such information.
- The information in this Presentation may include forward-looking statements, which are based on current expectations, projections and assumptions about future events. These forward-looking statements as well as those included in any other information discussed in the Presentation are subject to known or unknown risks, uncertainties and assumptions about the Group and its investments, including, among other things, the development of its business, its growth plan, trends in its operating industry, its future capital expenditures and acquisitions. In light of these risks, uncertainties and assumptions, the events in the forward-looking statements may not occur and actual results, performance or achievements may materially differ from any future results, performance or achievements that may be expressed or implied in this Presentation. No representation or warranty is made that any forward-looking statement will come to pass. Forward-looking statements speak as of the date of this Presentation and no one undertakes to publicly update or revise any such forward-looking statement, whether as a result of new information, future events or otherwise. Accordingly, undue reliance should not be placed on any forward-looking statement contained in this Presentation.
- To the extent available, the industry, market and competitive position data contained in this Presentation come from official or third party sources. Third party industry publications, studies and surveys generally state that the data contained therein have been obtained from sources believed to be reliable, but that there is no guarantee of the accuracy or completeness of such data. While the Company reasonably believes that each of these publications, studies and surveys has been prepared by a reputable source, the Company has not independently verified the data contained therein. In addition, certain of the industry, market and competitive position data contained in this Presentation come from the Company's own internal research and estimates based on the knowledge and experience of the Company's management in the markets in which the Group operates. While the Company reasonably believes that such research and estimates are reasonable and reliable, they, and their underlying methodology and assumptions, have not been verified by any independent source for accuracy or completeness and are subject to change. Accordingly, undue reliance should not be placed on any of the industry, market or competitive position data contained in this Presentation. This Presentation also includes certain alternative performance measures ("APMs") that have not been prepared under IFRS-EU and have not been reviewed or audited by the Company's auditors nor by any independent expert. Moreover, the way the Group defines and calculates these measures may differ to the way similar measures are calculated by other companies. Accordingly, they may not be comparable.
- Certain financial and statistical information contained in this Presentation is subject to rounding adjustments. Accordingly, any discrepancies between the totals and the sums of the amounts listed are
 due to rounding. Certain financial information and operating data relating to the Company contained in this Presentation has not been audited and in some cases is based on management information
 and estimates, and is subject to change.
- No reliance may or should be placed by any person for any purposes whatsoever on this Presentation, or on its completeness, accuracy or fairness. The information in this Presentation is in summary draft form for discussion purposes only. The information and opinions contained in this Presentation are provided as at the date of the Presentation and are subject to verification, correction, completion and change without notice. In giving this Presentation, none of the Company, its subsidiaries or affiliates, or its or their respective directors, officers, employees, advisers or agents, undertakes any obligation to amend, correct or update this Presentation or to provide the recipient with access to any additional information that may arise in connection with it.

Operating results

Juan López-Belmonte Chief Executive Officer





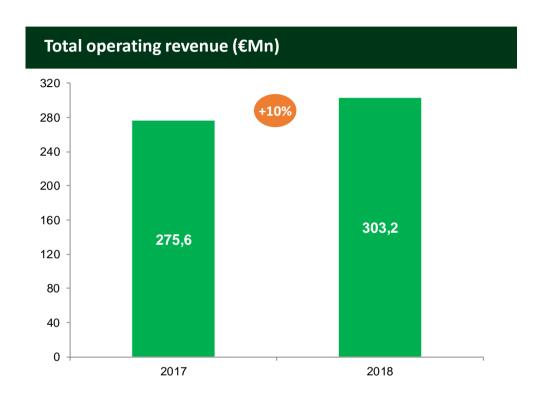


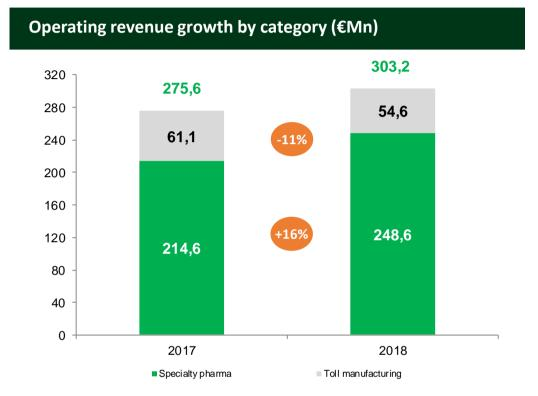


- Operating revenue increased by 10% to €303.2Mn in 2018, driven by the strength the specialty pharmaceutical business, where sales rose 16%, strongly outperforming the market. Total revenue increased by 10% to €304.8Mn in 2018.
- In 2019, ROVI expects a high-single-digit growth rate for the operating revenue.
- In December 2018, all patients completed the double-blind (main) part of the "PRISMA 3" study of Risperidone ISM®. Therefore, the company plans to file an NDA (New Drug Application) US Registration Dossier for the FDA (Food and Drug Administration), the second half 2019.
- ROVI launched its **enoxaparin biosimilar** in **Germany** in September 2017, in the **United Kingdom** in March 2018, in **Italy** in April 2018, in **Spain** in September 2018, in **France** in September 2018 (pursuant to an agreement with Biogaran), and in **Austria**, **Latvia** and **Estonia** in October 2018.
- As of 31st December 2018, all the European Union countries (24 countries) where ROVI had applied for the national registration of the Enoxaparin biosimilar had approved such registration, except Greece and Luxembourg.
- Sales of the Low Molecular Weight Heparin (LMWH) franchise (Enoxaparin biosimilar and Bemiparin) increased by 42% to €121.5Mn in 2018. LMWH sales represented 40% of operating revenue in 2018 compared to 31% in 2017. Sales of the Enoxaparin biosimilar amounted to €30.2Mn in 2018 and very good performance of Bemiparin: 9% increase to €91.3Mn with a growth of 15% in Spain.
- Neparvis, launched in December 2016, reached sales of €13.6Mn in 2018 (vs €4.7Mn in 2017). Sales of Hirobriz and Ulunar increased by 7% to €15.3Mn and Volutsa increased sales by 25% to €11.2Mn.
- In 2018, EBITDA was affected by non-recurring expenses of €1.1Mn, linked to a substantial change to Frosst Ibérica employees working conditions.
- EBITDA "pre-R&D" (w/o R&D and non recurring expenses) increased by 8%, from €58.2Mn in 2017 to €63.0Mn in 2018, reflecting a 0.3 pp fall in the EBITDA margin to 20.8% in 2018. Likewise, recognising the same amount of R&D expenses in 2018 as in 2017 and excluding the impact of the non recurring expenses in 2018, EBITDA would have increased by 16% to €34.7Mn.
- Net profit "pre-R&D" (w/o R&D and non recurring expenses) increased by 19%, from €45.0Mn in 2017 to €53.8Mn in 2018.
- ROVI will put a proposal to the General Shareholders' Meeting to allocate the 2018 profit to, firstly, the reserves item on the Company's statement of financial position and, secondly, the distribution of a **dividend of 0.0798 euros per share** entitled to receive it, which would entail the distribution of approximately 25% of the consolidated net profit for 2018.







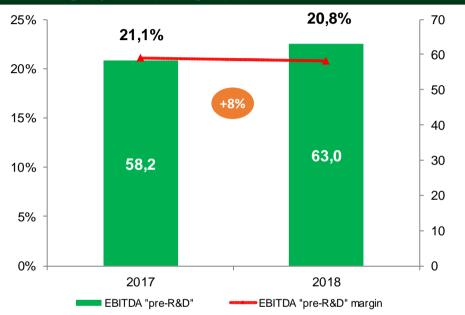


- Operating revenue increased by 10% to €303.2Mn in 2018 driven by the strength of:
 - the specialty pharmaceutical business, where sales rose 16%
- ROVI forecasts that it will continue to grow at a higher rate than Spanish pharmaceutical market expenditure in 2018, which, according to the Ministry of Health, Consumption and Social Welfare, showed a growth rate of 3%.
- As a member of Farmaindustria, ROVI is subject to a collaboration agreement entered into between Farmaindustria and the Spanish government in 2016. Pursuant to the agreement, in the event that public spending on drugs increases at a rate in excess of the actual rate of growth of the Spanish gross domestic product (GDP), the pharmaceutical industry must reimburse the difference to the government through monetary payments.
 - in 2018, the public spending growth rate was higher than the GDP growth rate and, therefore, the sales recorded by ROVI were €3.5Mn lower than the actual sales (amount included in the "Discounts to the National Health System" line).

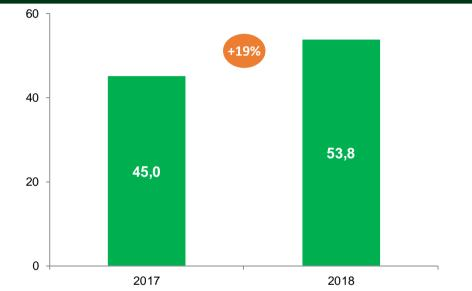
...with high profitability



EBITDA (€Mn) and EBITDA "pre-R&D" (w/o R&D and non recurring expenses) margin (%)



Net profit "pre-R&D" (w/o R&D and non recurring expenses) (€Mn)

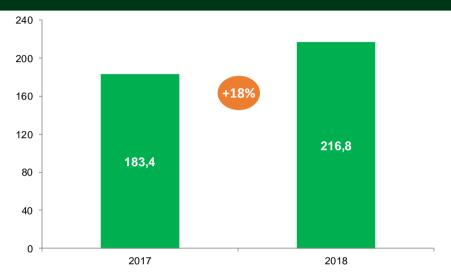


- In 2018, EBITDA was affected by non-recurring expenses of €1.1Mn, linked to a substantial change to Frosst Ibérica employees working conditions.
- EBITDA "pre-R&D" (w/o R&D and non recurring expenses) increased by 8%, from €58.2Mn in 2017 to €63.0Mn in 2018, reflecting a 0.3 percentage point fall in the EBITDA margin to 20.8% in 2018.
- Net profit "pre-R&D" (w/o R&D and non recurring expenses) increased by 19%, from €45.0Mn in 2017 to €53.8Mn in 2018.



LMWH, leading the specialty pharmaceutical business

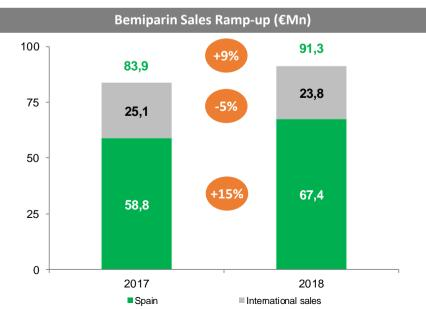
Prescription-based pharma products sales (€Mn)



- Sales of prescription-based pharmaceutical products increased by 18% to €216.8Mn in 2018.
- Sales of the Low Molecular Weight Heparin (LMWH) franchise (Enoxaparin biosimilar and Bemiparin) increased by 42% to €121.5Mn in 2018.
- LMWH sales represented 40% of operating revenue in 2018 compared to 31% in 2017.
 - Sales of the Enoxaparin biosimilar amounted to €30.2Mn in 2018.
 - Bemiparin total sales increased by 9% to €91.3Mn in 2018:
 - Sales in Spain increased 15% to €67.4Mn.
 - International sales decreased by 5% to €23.8Mn.

LMWH franchise sales (€Mn) 121,5





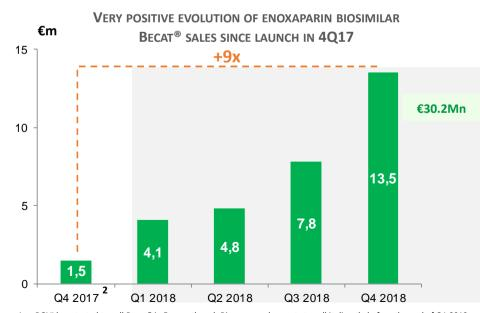
Strong growth potential of Enoxaparin Biosimilar Becat®



Strong Commercial Launch with a Clear Strategy

- ROVI launched enoxaparin biosimilar Becat[®] in Germany (first EU market) in September 2017 and in UK, Italy, Spain, France¹, Austria, Latvia and Estonia in 2018.
- Enoxaparin biosimilar Becat® expected to launch in key European markets before Q1 2019 through recently established European sales offices.
- Newly-established European sales offices provide pan-European infrastructure that is highly leverageable for further growth of ROVI's heparin franchise and broader portfolio.

Enoxaparin Biosimilar Becat® Sales Ramp-up



- 1. ROVI has started to sell Becat® in France though Biogaran and expects to sell it directly before the end of Q1 2019.
- 2. Becat® 4Q 2017 sales include sales throughout September. As the product was launched that month, sales were negligible.
- 3. Estimates based on Sanofi-Aventis reported 2018 sales.

Well-Established Network to Minimize Time-to-Market

Directly Marketed in Germany, UK, Italy and Spain

...the largest enoxaparin

market with €0.9bn

sales3

Approved;
To Be Directly
Marketed
3 Countries

Approved; To Be Out-Licensed 17 Countries

Pending Approval;
To Be Out-Licensed
64 Countries

Stage I of Commercial Strategy

ROVI expects to directly market enoxaparin biosimilar Becat® in 7 European countries...





...which account for C.75% of the European market⁴ In the long-term, biosimilars tend to reach a...

50-70% Market Share⁵

...of the reference product market In Europe, there are only ...

2 other
Authorized
Biosimilars

...already in the market

Stage II of Commercial Strategy

Continue international expansion in other markets with strong growth potential through out-licensing agreements

€0.5bn2018
Market Sales³

11.4% 2018 Market Growth³

Already Signed Out-Licensed Agreements: **68 Countries**

ROVI signed a licensing agreement with Sandoz to distribute enoxaparin biosimilar Becat® in 14 countries/regions and with Hikma in 17 Middle East and North African countries.

- . QuintilesIMS, 2015.
- 5. Technavio 2016 biosimilars report.





Neparvis sales (€Mn)



Medicebran and Medikinet sales (€Mn)



Volutsa sales (€Mn)



- Sales of Neparvis, a specialty product from Novartis launched in December 2016, reached €13.6Mn in 2018, from €4.7Mn in 2017.
- Sales of Volutsa, launched in Spain in February 2015, increased by 25% to €11.2Mn in 2018.
- Sales of Medicebran and Medikinet, products launched in December 2013 and marketed on exclusivity basis by ROVI in Spain, decreased 2% to €7.4Mn in 2018.

2017 2018

Volutsa is a specialty product from Astellas Pharma indicated for the treatment of moderate to severe storage symptoms and voiding symptoms associated with benign prostatic hyperplasia.

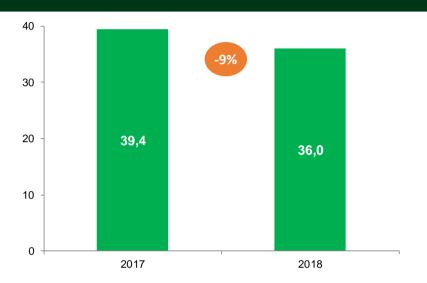
Neparvis is a specialty product from Novartis indicated for the treatment of adult patients with symptomatic chronic heart failure and reduced ejection fraction.

Exxiv is a selective COX-2 inhibitor from Merck Sharp & Dohme (MSD).

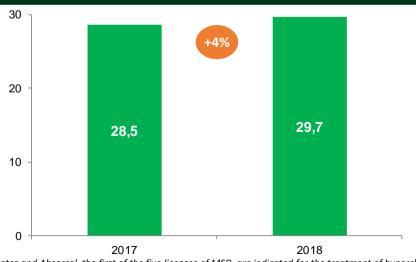




Absorcol, Vytorin and Orvatez sales (€Mn)



Contrast imaging agents sales (€Mn)



Hirobriz and Ulunar sales (€Mn)



- Sales of Vytorin®, Orvatez® and Absorcol® decreased by 9% to €36.0Mn in 2018. In 2Q 2018, the active principle ezetimibe went out of patent and the price of Absorcol® was reduced. Likewise, generics formulated with ezetimibe and simvastatin have recently been marketed, so the price of Vytorin® has been reduced to be competitive.
- Sales of Hirobriz and Ulunar, both products for patients with COPD, launched in Spain in Q4 2014 increased by 7% to €15.3Mn in 2018.
- Contrast imaging agents and other hospital products increased by 4% to €29.7Mn in 2018.

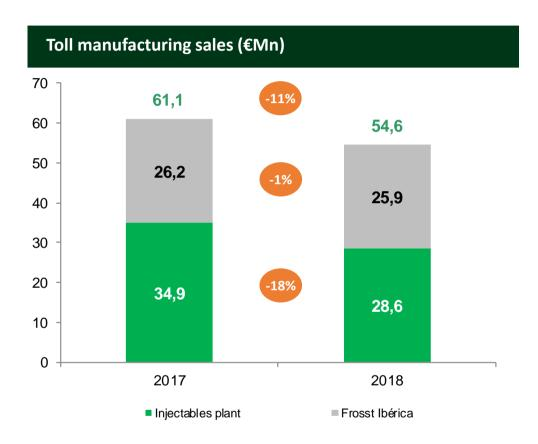
Vytorin, Orvatez and Absorcol, the first of the five licenses of MSD, are indicated for the treatment of hypercholesterolemia.

Hirobriz Breezhaler and Ulunar Breezhaler are both products from Novartis indicated for the treatment of COPD (Chronic Obstructive Pulmonary Disease).

Medicebran and Medikinet are specialty products from Medice indicated for the treatment of ADHD in children and teenagers.







- Toll manufacturing sales decreased by 11% to €54.6Mn in 2018, mainly because of the reduction of the injectable business compared to 2017, when exceptional high volumes were manufactured for some customers.
 - Frosst Ibérica plant sales decreased by 1% to €25.9Mn in 2018 compared to 2017.

ISM® Platform Opens Up New Avenues of Growth for ROVI



Overview

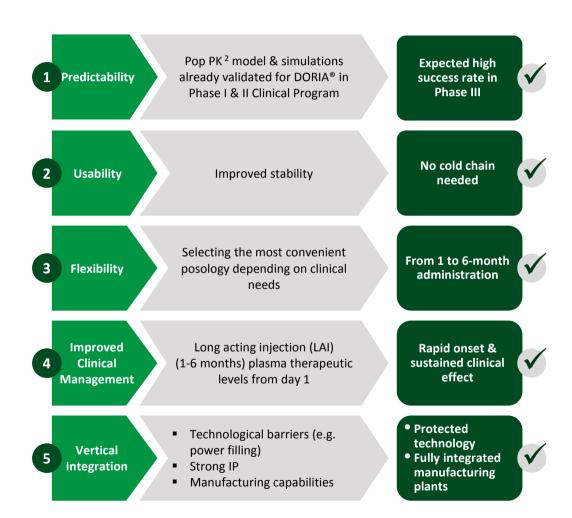
- Internally-developed and patented innovative drug-release technology, ISM^{®1}, which allows for the sustained release of compounds administered by injection
 - Based on two separate syringes respectively containing (a) the drug and polymer (solid state) and (b) the solvent (liquid state)
- Potential wide applicability of ISM® technology to new chronic therapeutic areas, including psychiatry and oncology
 - 505(b)(2) path of approval for candidates leveraging ISM® technology

2 Candidates Currently in Clinical Trials

Product	Potential Indication	Current Situation				Key Milestones
		Pre- Clinical	ı	II	III	
Risperidone ISM® Risperidone, monthly	Schizophrenia					Phase III started in H1 2017 (interim read out 9 May 2018)
Letrozole ISM® Long acting Letrozole	Breast Cancer					Phase I started in November 2017
Concent	rated on improving ber	posolog nefits ris				compounds, which

Multiple FDA / GMP approved facilities to support the platform

Key Company Highlights of ISM® Platform



^{1.} ISM® stands for In Situ Microparticles®.

^{2.} PK stands for pharmacokinetic.







2019 operating revenue growth rate

High-single-digit

THE KEY GROWTH LEVERS IN 2019

Specialty Pharma Business

- ✓ Bemiparin
- ✓ Latest launches such as Neparvis, Orvatez, Volutsa and Ulunar
- Existing portfolio of specialty pharmaceuticals
- ✓ New in-licensed products to be launched
- ✓ Biosimilar of Enoxaparin

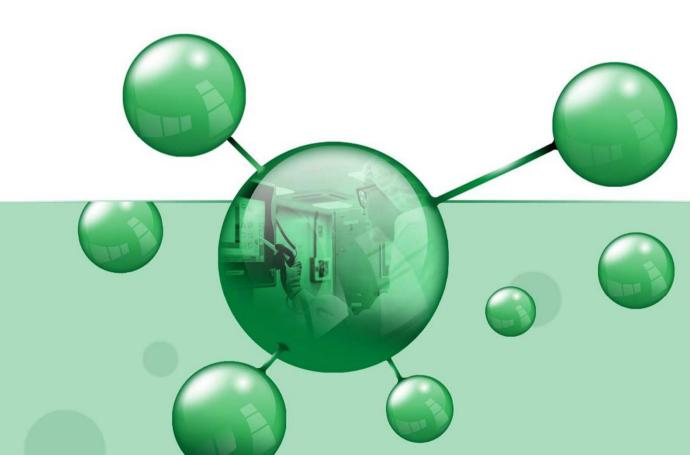
Toll Manufacturing Services

- ✓ Spare capacity in the injectable plants and in the oral compounds plant
- ✓ New customers to be acquired

Financial results

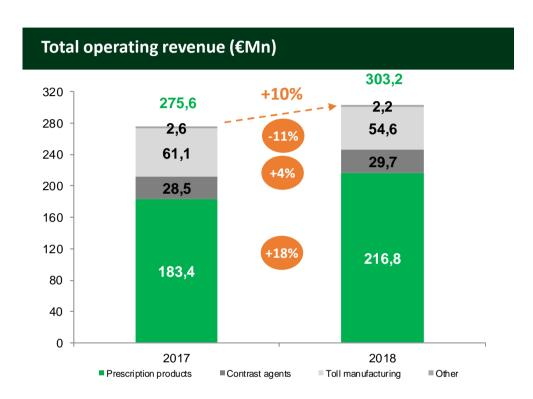
Javier López-Belmonte Chief Financial Officer

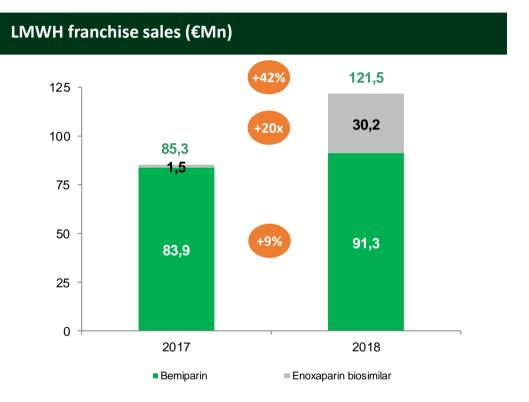








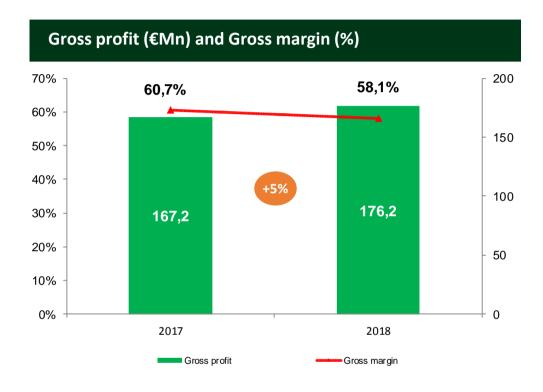




- Operating revenue increased by 10% to €303.2Mn, achieved on:
 - 18% growth in prescription-based products;
 - 4% growth in contrast agents and other hospital products;
 - 11% reduction in toll manufacturing; and
 - OTC and other revenues decreased by 17%.
- Sales of the Low Molecular Weight Heparin (LMWH) franchise increased by 42% to €121.5Mn in 2018, representing 40% of operating revenue in 2018 vs 31% in 2017.
 - Bemiparin sales grew by 9% and Enoxaparin biosimilar sales reached €30.2Mn.

Gross margin impacted by the decrease of injectable toll manufacturing sales and the increase of enoxaparin biosimilar sales

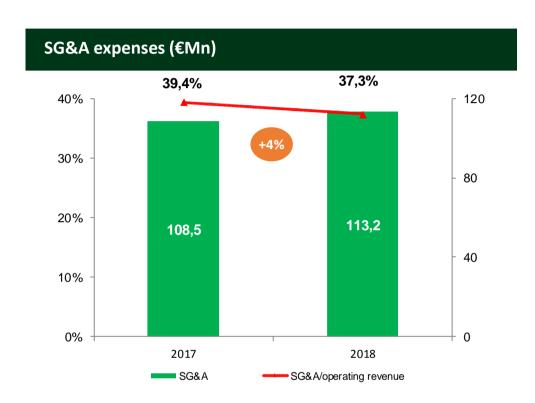


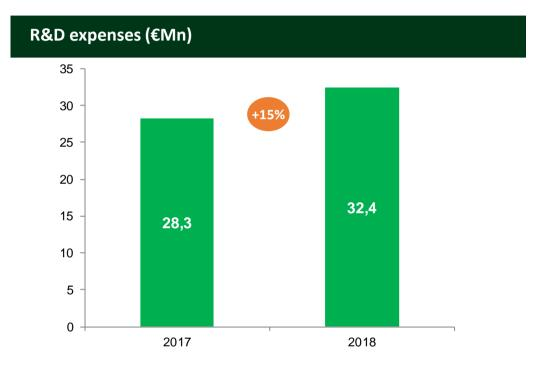


- Gross profit increased by 5% to €176.2Mn in 2018, the gross margin showing a decrease of 2.6 pp from 60.7% in 2017 to 58.1%, mainly due to
 - the drop in the injectable business, which added higher margins in 2017;
 - the increase of Enoxaparin biosimilar sales, which added lower margins in 2018 after the launch of the product in seven new markets;
 - the €3.5Mn reduction in the sales recorded in connection with the agreement entered into between Farmaindustria and the Spanish government; and
 - the increase in the LMWH raw material prices, which, in 2018, were running around 30% over 2017 prices. ROVI expects this rising trend to continue during 2019.







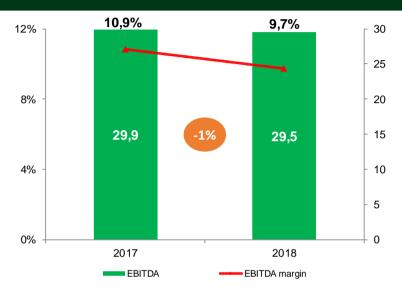


- SG&A expenses rose 4% to €113.2Mn in 2018 mainly due to:
 - international subsidiaries expenses, which amounted to €6.6Mn compared to €1.6Mn in 2017.
 - Excluding expenses related to international subsidiaries, SG&A would have decreased by 0.2% in 2018.
 - In 2019, expenses related to international subsidiaries are expected to be around 10 million euros.
- R&D expenses increased 15% to €32.4Mn in 2018 mainly due to the development of the Risperidone-ISM® Phase III trial and the Letrozole-ISM® Phase I trial.

EBITDA



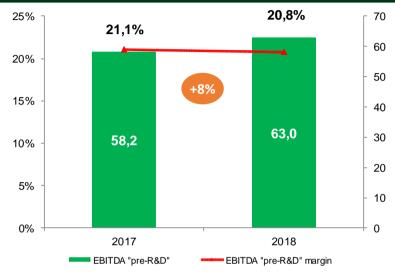




EBITDA (€Mn) and EBITDA margin (%) with flat R&D costs and w/o non recurring expenses



EBITDA (€Mn) and EBITDA "pre-R&D" (w/o R&D and non recurring expenses) margin (%)

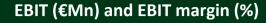


- In 2018, EBITDA was affected by non-recurring expenses of €1.1Mn linked to a substantial change to Frosst Ibérica employees working conditions.
- EBITDA decreased to €29.5Mn in 2018, reflecting a 1.1 pp fall in the EBITDA margin, which was down to 9.7% in 2018 from 10.9% in 2017.
- EBITDA "pre-R&D" (w/o R&D and non recurring expenses) increased by 8%, from €58.2Mn in 2017 to €63.0Mn in 2018, reflecting a 0.3 pp fall in the EBITDA margin to 20.8% in 2018. Likewise,
 - recognising the same amount of R&D expenses in 2018 as in 2017 and excluding the impact of the non recurring expenses in 2018, EBITDA would have increased by 16% to €34.7Mn, reflecting a 0.6 pp rise in the EBITDA margin to 11.5% in 2018.

Note: EBITDA "pre-R&D" calculated excluding R&D expenses in 2018 and 2017 and the impact of non recurring expenses in 2018

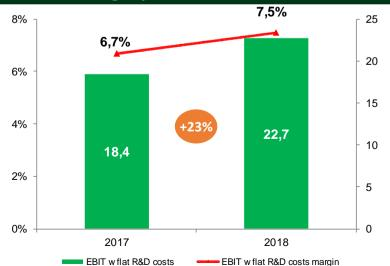
EBIT







EBIT (€Mn) and EBIT margin (%) with flat R&D costs and w/o non recurring expenses



EBIT (€Mn) and EBIT "pre-R&D" (w/o R&D and non recurring expenses) margin (%)

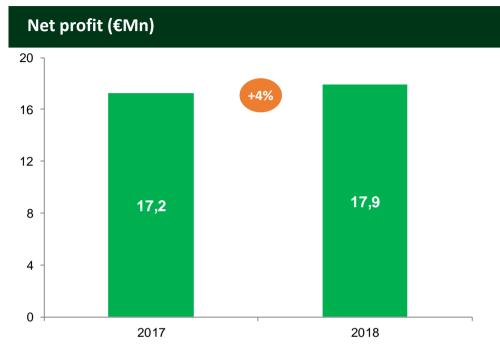


- **Depreciation and amortisation** expenses increased by 5% to €12.0Mn in 2018.
- EBIT decreased to €17.5Mn in 2018, reflecting a 0.9 pp fall in the EBIT margin, which was down to 5.8% in 2018 from 6.7% in 2017.
- EBIT "pre-R&D" (w/o R&D and non recurring expenses) increased by 9%, from €46.7Mn in 2017 to €51.0Mn in 2018, reflecting a 0.1 pp fall in the EBIT margin to 16.8% in 2018. Likewise,
 - recognising the same amount of R&D expenses in 2018 as in 2017 and excluding the impact of the non recurring expenses in 2018, EBIT would have increased by 23% to €22.7Mn, reflecting a 0.8 pp rise in the EBIT margin to 7.5% in 2018.

Note: EBIT "pre-R&D" calculated excluding R&D expenses in 2018 and 2017 and the impact of non recurring expenses in 2018



Net profit



Net profit "pre-R&D" (w/o R&D and non recurring expenses) (€Mn)

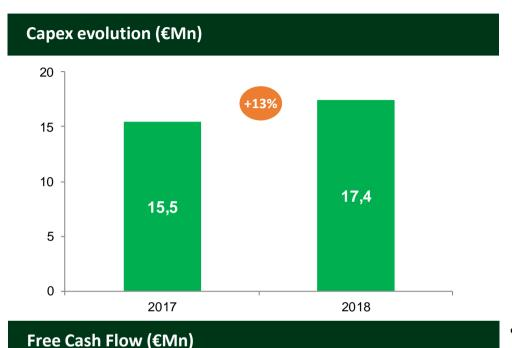


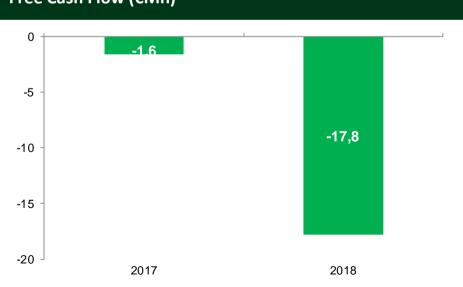
- Net profit increased to €17.9Mn in 2018, a 4% rise compared to 2017.
- Net profit "pre R&D" (w/o R&D and non recurring expenses) increased by 19%, from €45.0Mn in 2017 to €53.8Mn in 2018. Likewise,
 - recognising the same amount of R&D expenses in 2018 as in 2017 and excluding the impact of the non recurring expenses in 2018, net profit would have increased by 36% to €23.5Mn.
- Effective tax rate of -7.3% in 2018, generating a positive income tax of 1.2 million euros, compared to 1.6% in 2017 (negative income tax of 0.3 million euros). This favourable effective tax rate is due to:
 - R&D deductions; and
 - negative tax bases.
- As of 31 December 2018, **negative tax bases amounted to €36.3Mn**, of which €1.4Mn will be used in the 2018 income tax.
- While the Risperidone-ISM® Phase III trial is ongoing, adding higher R&D expenses, ROVI expects a very beneficial effective tax rate to be applicable, which could cause the income tax item to be positive income. Notwithstanding, when the R&D expenses are normalised after completion of the Phase III trial, the company expects the effective tax rate to be in mid-single-digit numbers (i.e. between 0 and 10%) in the following years.

Note: Net profit "pre-R&D" calculated excluding R&D expenses in 2018 and 2017 and the impact of non recurring expenses in 2018. Same effective tax rate as the reported net profit.

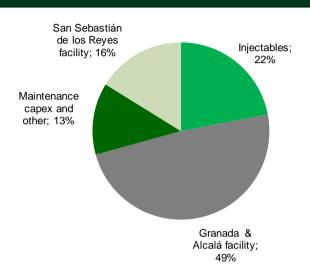








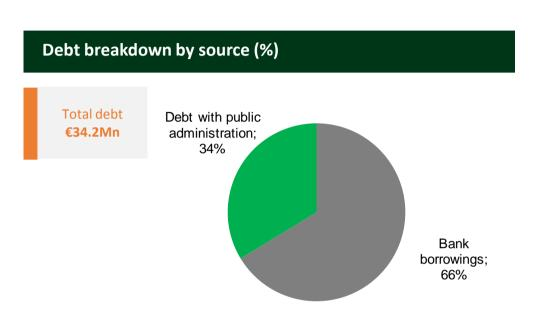
Capex breakdown (%)

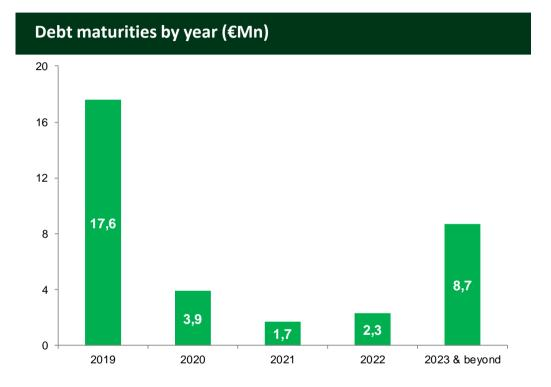


- €17.4Mn of capex invested in 2018.
 - €3.8Mn of investment capex related to the injectable plant;
 - €3.0Mn of investment capex related to the Granada facility;
 - €5.5Mn of investment capex related to the Alcalá de Henares facility;
 - €2.8Mn of investment capex related to the San Sebastián de los Reyes facility;
 - €2.3Mn of maintenance capex and other capex
- €9Mn invested in 2018 for the acquisition of Falithrom®.
- FCF decreased to €-17.8Mn mainly due to:
 - €19.4Mn increase in "inventories" in 2018 vs €8.1Mn increase in 2017;
 - €10.4Mn increase in "trade and other receivables" in 2018 vs €4.1Mn decrease in 2017;
 - €15.2Mn increase in "trade and other payables" in 2018 vs €6.9Mn decrease in 2017; and
 - €6.5Mn increase in capex.

Financial debt







- **Debt with public administration** represented 34% of total debt, with 0% interest rate.
- As a result of the capital increase carried out in October 2018,
 - Gross cash position of €97.0Mn as of 31 December 2018 vs €18.9Mn as of 30 September 2018 and €42.1Mn as of 31 December 2017.
 - Net cash of €62.8Mn as of 31 December 2018 vs net debt of €20.6Mn as of 30 September 2018 and net debt of €1.1Mn as of 31 December 2017.
- ROVI will put a proposal to the General Shareholders' Meeting to allocate the 2018 profit to, firstly, the reserves item on the Company's statement of financial position and, secondly, the distribution of a **dividend of 0.0798 euros per share** entitled to receive it, which would entail the distribution of approximately 25% of the consolidated net profit for 2018.





Specialty Pharma Sales of biosimilar of Enoxaparin

Additional new products to be launched

Granting by the competent local authorities of the marketing authorisation of an Enoxaparin biosimilar in 2 EU countries (24 already granted)



Toll manufacturing

New contracts to be announced

ISM® technology platform

Risperidone ISM® final Phase III data readout in Q2 2019

Letrozole ISM® Phase I data readout in Q2 2019

For further information, please contact:

Juan López-Belmonte Chief Executive Officer +34 91 3756235 jlopez-belmonte@rovi.es www.rovi.es

Javier López-Belmonte Chief Financial Officer +34 91 3756266 javierlbelmonte@rovi.es www.rovi.es

Marta Campos Investor Relations +34 91 2444422 <u>mcampos@rovi.es</u> www.rovi.es



