# **EXECUTIVE SUMMARY**

January-December 2018



# MAIN FIGURES €m

FBITDA Pre-R&D Revenue

FBIT Pre-R&D

**303.2** (+10%) **63.0** (+8%)

**51.0** (+9%)

Net profit Pre-R&D

Capex

Net cash

**53.8** (+19%)

**17.4** (+13%)

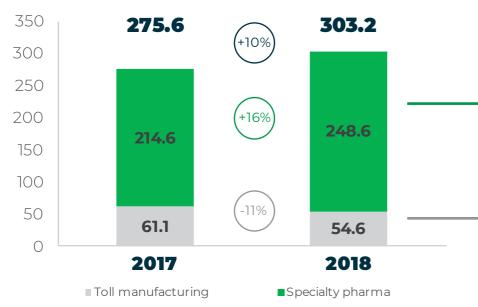
62.8

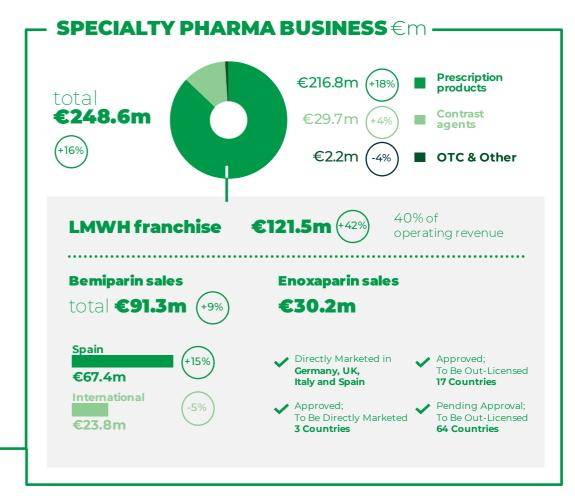
## 2019 operating revenue guidance

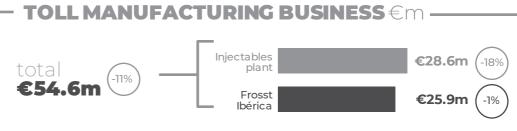
High-single-digit growth rate

Doria Phase III readout in Q22019

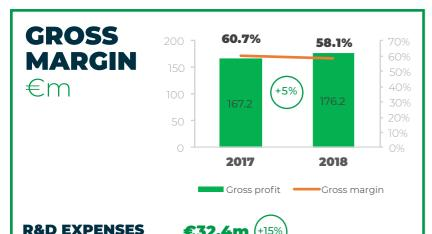
# **OPERATING REVENUE** €m









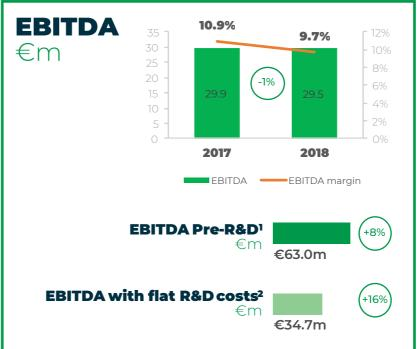


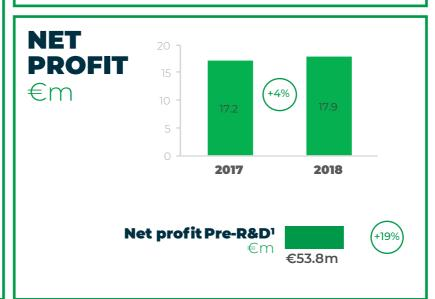
### **2 Candidates Currently in Clinical Trials**

PRODUCT	POTENTIAL INDICATION	CURRENT SITUATION				KEY MILESTONES
		Pre Clinical	I	П	Ш	
DORIA® Risperidone, monthly	Schizophrenia					Phase III started in H1 2017 (interim read out 9 May 2018)
Letrozole ISM® Long acting Letrozole	Breast cancer					Phase I started in November 2017
Concentrated on improving posology for already approved compounds which benefits risk / reward profile						

SG&A **EXPENSES** €m







### **NEWS FLOW**

#### **SPECIALTY PHARMA**

Sales of enoxaparin biosimilar

Additional new products to be launched

Granting by the competent local authorities of the marketing authorization of an Enoxaparin biosimilar in 2 EU countries (24 already granted)

#### **TOLL MANUFACTURING**

New contracts to be announced

#### ISM® TECHNOLOGY **PLATFORM**

Risperidone ISM® final Phase III data readout in O2 2019

Letrozole ISM® Phase I data readout in Q2 2019

(1) Calculated excluding R&D expenses in 9M 2018 and 9M 2017 and the impact of non-recurring expenses in 9M 2018

(2) Calculated recognizing the same amount of R&D expenses in 9M 2018 as in 9M 2017 and excluding the impact of the non-recurring expenses in 9M 2018