# **EXECUTIVE SUMMARY**

# January-March 2020



# MAIN FIGURES €m

Revenue EBITDA EBIT

**101.0** (+23%) **20.0** (+68%) **15.1** (+101%)

Net profit Capex Net debt

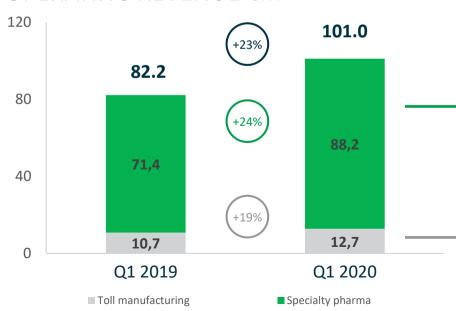
**13.9** (+102%) **3.0** (-10%) **19.0** 

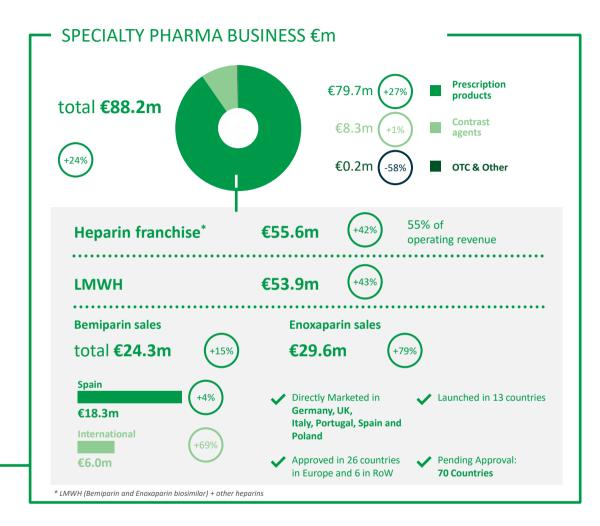
## 2020 operating revenue guidance

Mid-single-digit growth rate

Doria® filed in Europe in Q1 2020 and expected to be filed in USA in H2 2020

# OPERATING REVENUE €m







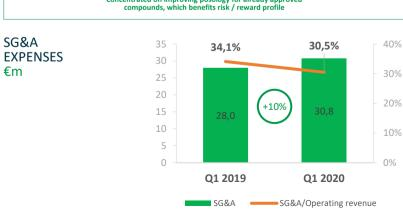


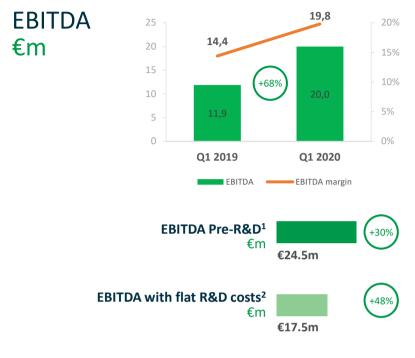


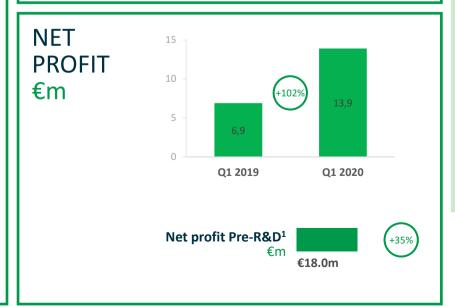
## 2 Candidates Currently in Clinical Trials

PRODUCT	POTENTIAL INDICATION	CURRENT SITUATION				KEY MILESTONES
		Non- Clinical	I	II	III	
DORIA® Risperidone, monthly	Schizophrenia					Positive results from Phase III
Letrozole ISM®  Long acting Letrozole	Breast cancer					Phase I started in November 2017
Risperidone, quarterly	Schizophrenia					

Concentrated on improving posology for already approved compounds, which benefits risk / reward profile







## **NEWS** FIOW

### **SPECIALTY** PHARMA

Sales of enoxaparin biosimilar

Additional new products to be launched

Granting by the competent local authorities of the marketing authorization of an Enoxaparin biosimilar in 70 countries outside Europe

#### TOLL MANUFACTURING

New contracts to be announced

### ISM® TECHNOLOGY **PLATFORM**

Risperidone ISM® filed in Europe in Q1 2020 and expected to be filed in USA in H2 2020

Risperidone ISM® final Phase III data will be presented in scientific congresses

Next steps of Letrozole ISM® to be discussed with regulatory authorities in 2020

- Calculated excluding R&D expenses in Q1 2020 and Q1 2019
- Calculated recognizing the same amount of R&D expenses in Q1 2020 as in Q1 2019