EXECUTIVE SUMMARY

January-March 2019



MAIN FIGURES €m

Revenue EBITDA EBIT

82.2 (+8%) **11.9** (+17%) **7.5** (+4%)

Net cash

Net profit Capex

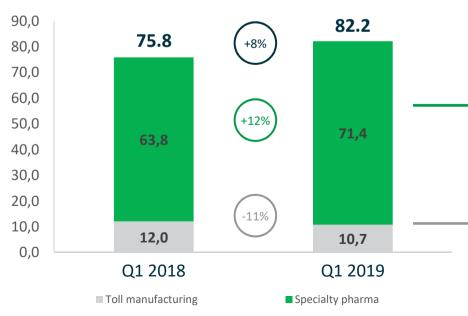
6.9 (+1%) 3.3 (+33%) 22.0

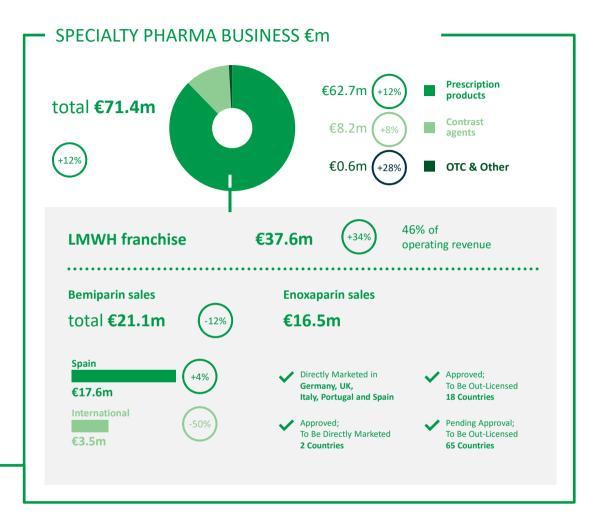
2019 operating revenue guidance

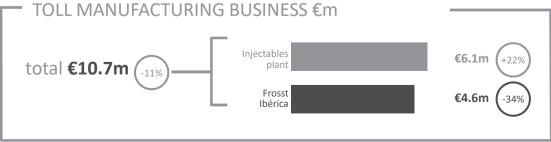
Updated from High-single-digit growth rate to Low-double-digit growth rate

Doria Phase III final clinical report available by June 2019

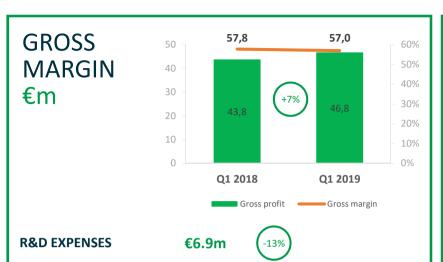
OPERATING REVENUE €m







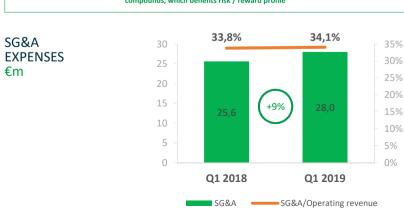


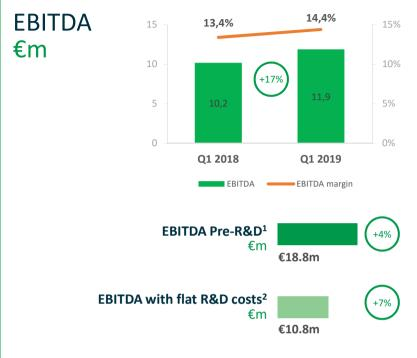


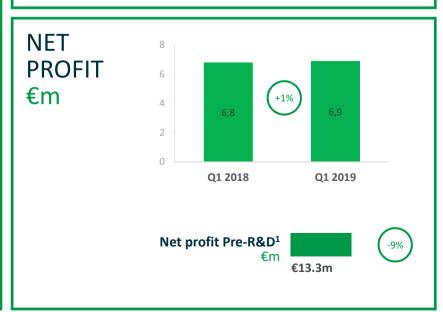
PRODUCT	POTENTIAL INDICATION	CURRENT SITUATION				KEY MILESTONES
		Pre Clinical	I	II	III	
DORIA® Risperidone, monthly	Schizophrenia					Positive topline results from Phase III (final data available in Q2 2019)
Letrozole ISM® Long acting Letrozole	Breast cancer					Phase I started in November 2017
	1					

2 Candidates Currently in Clinical Trials

Concentrated on improving posology for already approved compounds, which benefits risk / reward profile







NEWS FLOW

SPECIALTY PHARMA

Sales of enoxaparin biosimilar

Additional new products to be launched

Granting by the competent local authorities of the marketing authorization of an Enoxaparin biosimilar in 1 EU countries (25 already granted)

TOLL MANUFACTURING

New contracts to be announced

ISM® TECHNOLOGY PLATFORM

Risperidone ISM® final Phase III data will be available in O2 2019

Letrozole ISM® Phase I data readout in Q2 2019

(1) Calculated excluding R&D expenses in Q1 2019 and Q1 2018

(2) Calculated recognizing the same amount of R&D expenses in Q1 2019 as in Q1 2018