EXECUTIVE SUMMARY

January-December 2019



MAIN FIGURES €m

Revenue EBITDA EBIT

381.3 (+26%) **60.9** (+106%) **42.6** (+144%)

Net profit Capex Net debt

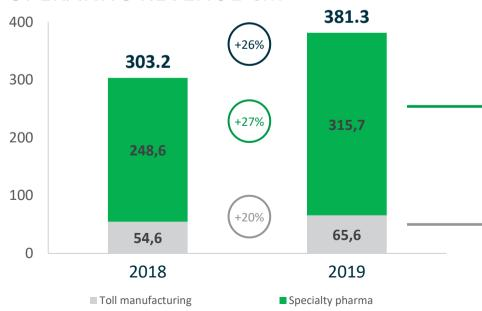
39.3 (+119%) **27.0** (+55%) **15.9**

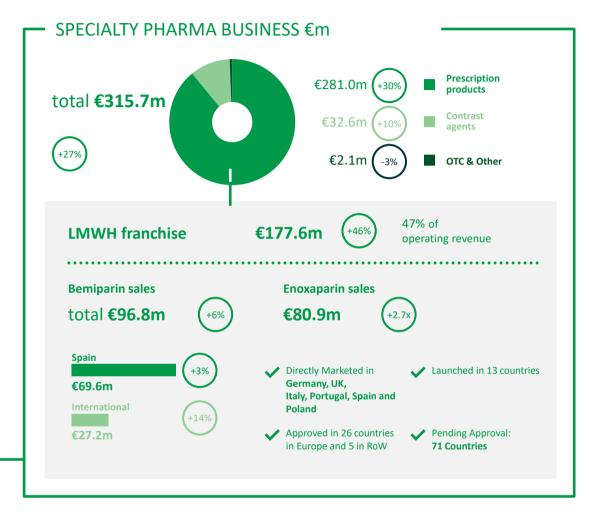
2020 operating revenue guidance

Mid-single-digit growth rate

Doria® filed in Europe in Q1 2020 and expected to be filed in USA in H2 2020

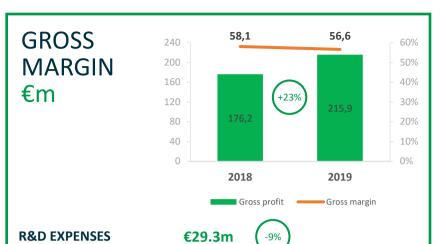
OPERATING REVENUE €m

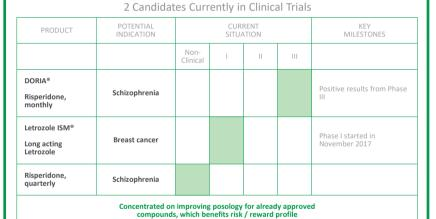


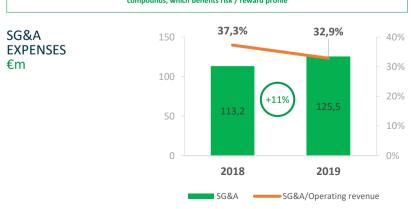


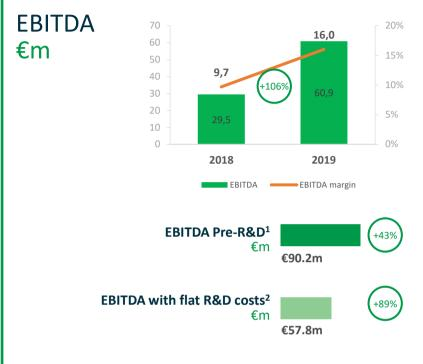


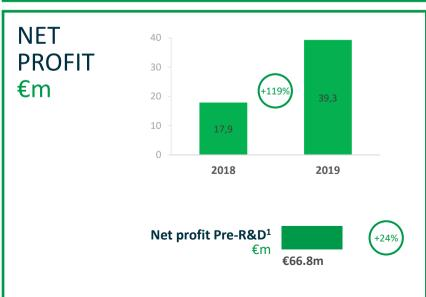












NEWS FLOW

SPECIALTY PHARMA

Sales of enoxaparin biosimilar

Additional new products to be launched

Granting by the competent local authorities of the marketing authorization of an Enoxaparin biosimilar in 71 countries outside Europe

TOLL MANUFACTURING

New contracts to be announced

ISM® TECHNOLOGY PLATFORM

Risperidone ISM® filed in Europe in Q1 2020 and expected to be filed in USA in H2 2020

Risperidone ISM® final Phase III data will be presented in scientific congresses

Next steps of Letrozole ISM® to be discussed with regulatory authorities in 2020

(1) Calculated excluding R&D expenses in 2019 and 2018 and the impact of non recurring expenses in 2018

(2) Calculated recognizing the same amount of R&D expenses in 2019 as in 2018 and excluding the impact of non recurring expenses in 2018