First quarter 2023 FINANCIAL RESULTS



DISCLAIMER

This Presentation has been prepared by Laboratorios Farmacéuticos ROVI, S.A. (the "Company") and comprises the slides for a presentation concerning the Company and its subsidiaries (the "Croup"). For the purposes of this disclaimer, "Presentation" means this document, its contents or any part of it, any oral presentation, any question or answer session and any written or oral material discussed or distributed during the Presentation meeting or otherwise in connection with it.

This Presentation does not constitute or form part of, and should not be construed as, any offer to sell or issue or invitation to purchase or subscribe for, or any solicitation of any offer to purchase or subscribe for any securities of the Company, nor shall it or any part of it nor the fact of its distribution form the basis of, or be relied on in connection with, any contract or investment decision.

The information contained in this Presentation does not purport to be comprehensive. None of the Company, its respective subsidiaries or affiliates, or its or their respective directors, officers, employees, advisers or agents accepts any responsibility or liability whatsoever for, or makes any representation or warranty, express or implied, as to the truth, fullness, accuracy or completeness of the information in this Presentation (or whether any information has been omitted from the Presentation) or any other information relating to the Group, whether written, oral or in a visual or electronic form, and howsoever transmitted or made available or for any loss howsoever arising from any use of this Presentation or its contents or otherwise arising in connection therewith. Each of such persons accordingly disclaims all and any liability whatsoever, whether arising in tort, contract or otherwise in respect of this Presentation or any such information.

The information in this Presentation may include forward-looking statements, which are based on current expectations, projections and assumptions about future events. These forward-looking statements as well as those included in any other information discussed in the Presentation are subject to known or unknown risks, uncertainties and assumptions about the Group and its investments, including, among other things, the development of its business, its growth plan, trends in its operating industry, its future capital expenditures and acquisitions. In light of these risks, uncertainties and assumptions, the events in the forward-looking statements may not occur and actual results, performance or achievements may materially differ from any future results, performance or achievements that may be expressed or implied in this Presentation.

No representation or warranty is made that any forward-looking statement will come to pass. Forward-looking statements speak as of the date of this Presentation and no one undertakes to publicly update or revise any such forward-looking statement, whether as a result of new information, future events or otherwise. Accordingly, undue reliance should not be placed on any forward-looking statement contained in this Presentation.

To the extent available, the industry, market and competitive position data contained in this Presentation come from official or third party sources. Third party industry publications, studies and surveys generally state that the data contained therein have been obtained from sources believed to be reliable, but that there is no guarantee of the accuracy or completeness of such data. While the Company reasonably believes that each of these publications, studies and surveys has been prepared by a reputable source, the Company has not independently verified the data contained therein. In addition, certain of the industry, market and competitive position data contained in this Presentation come from the Company's own internal research and estimates based on the knowledge and experience of the Company's management in the markets in which the Group operates. While the Company reasonably believes that such research and estimates are reasonable and reliable, they, and their underlying methodology and assumptions, have not been verified by any independent source for accuracy or completeness and are subject to change. Accordingly, undue reliance should not be placed on any of the industry, market or competitive position data contained in this Presentation.

This Presentation also includes certain alternative performance measures ("APMs") that have not been prepared under IFRS-EU and have not been reviewed or audited by the Company's auditors nor by any independent expert. Moreover, the way the Group defines and calculates these measures may differ to the way similar measures are calculated by other companies. Accordingly, they may not be comparable.

Certain financial and statistical information contained in this Presentation is subject to rounding adjustments. Accordingly, any discrepancies between the totals and the sums of the amounts listed are due to rounding. Certain financial information and operating data relating to the Company contained in this Presentation has not been audited and in some cases is based on management information and estimates, and is subject to change.

No reliance may or should be placed by any person for any purposes whatsoever on this Presentation, or on its completeness, accuracy or fairness. The information in this Presentation is in summary draft form for discussion purposes only. The information and opinions contained in this Presentation are provided as at the date of the Presentation and are subject to verification, correction, completion and change without notice. In giving this Presentation, none of the Company, its subsidiaries or affiliates, or its or their respective directors, officers, employees, advisers or agents, undertakes any obligation to amend, correct or update this Presentation or to provide the recipient with access to any additional information that may arise in connection with it.



2023 first quarter financial results - highlights





Milestones achieved - Clinical development of a new formulation of letrozole and evaluation process for Risvan® in US



Clinical development of a new three-monthly formulation of letrozole (hereinafter, Letrozole LEBE) rather than the initially planned annual formulation of Letrozole ISM®

ROVI has decided to commence the clinical development of a new three-monthly formulation of letrozole (hereinafter, Letrozole LEBE), rather than the initially planned annual formulation of Letrozole ISM®. The objective of this new development is to reach bioequivalence in the plasma levels of letrozole in comparison with the daily administration of oral doses of Femara® 2.5 mg.

With this new clinical programme for Letrozole LEBE, ROVI estimates it could reduce the research times in comparison to those for an annual formulation of the product, thus making it likely that the three-monthly formulation could be marketed several years earlier and, furthermore, the investment necessary to attain the objectives of this project could also be reduced.



Evaluation process to obtain marketing authorisation for Risvan® in the US

ROVI informed on the evaluation process to obtain marketing authorisation for Risvan® (Risperidone ISM®) in the United States and reported that the Food and Drug Administration (FDA) has notified the Company that the user fee goal date is 27 July 2023. ROVI is awaiting an FDA inspection of its plant before the user fee goal date.

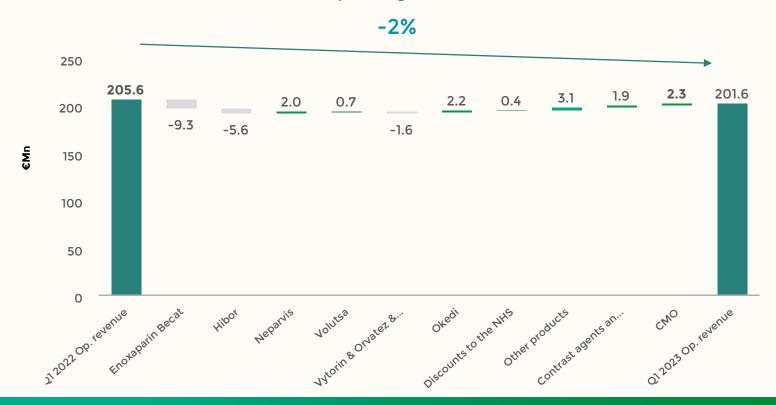


OPERATING RESULTS



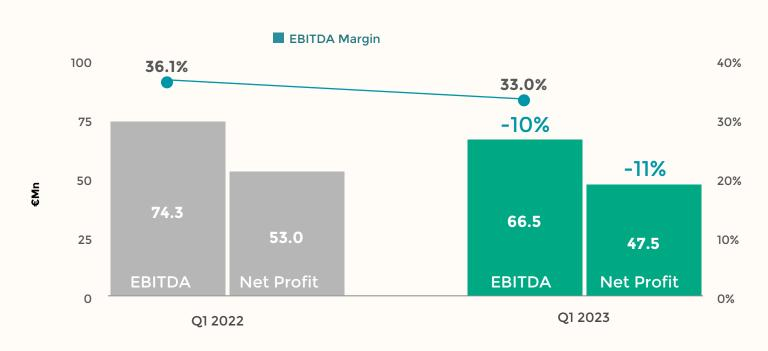
CMO business, Okedi® and Neparvis®, main contributors to sales in the first postpandemic quarter

Q1 2023 operating revenue variation





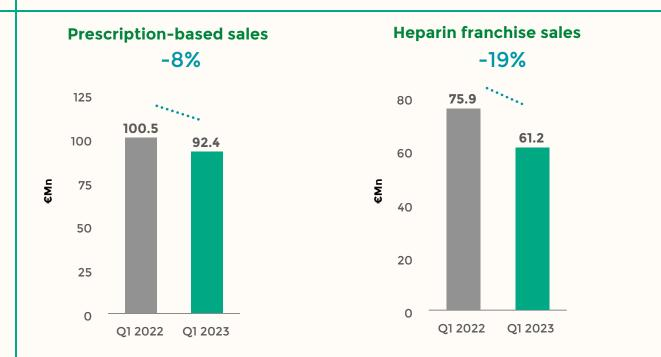
Evolution of EBITDA and net profit in the first post-pandemic quarter

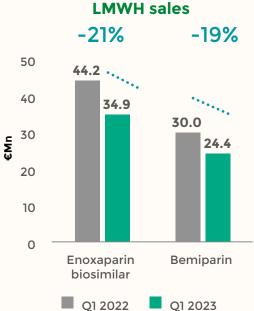


- EBITDA reached €66.5 Mn in Q1 2023, a decrease of 10% compared to Q1 2022.
- Net profit decreased by 11%, from €53.0 Mn in Q1 2022 to €47.5 Mn in Q1 2023.



ROVI aspires to become a benchmark player in the LMWH field worldwide



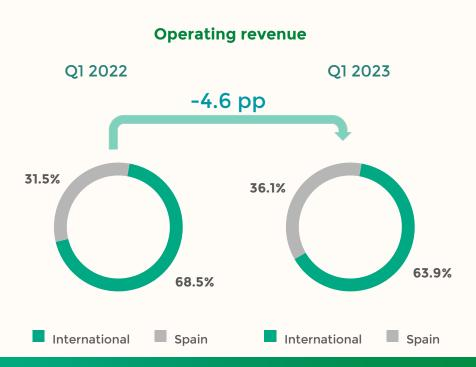


- Sales of prescription-based pharmaceutical products decreased by 8% to €92.4 Mn in Q1 2023.
- Sales of the heparin franchise decreased by 19% to €61.2 Mn, mainly due to fewer orders from partners in Q1 2023 vs Q1 2022, when enoxaparin biosimilar sales peaked.
- Heparin sales represented 30% of operating revenue in Q1 2023 compared to 37% in Q1 2022.
- ROVI expects low-molecular-weight heparin sales to decrease by a low-single-digit figure in 2023.



ROVI's internationalisation strategy as one of its pillars of future growth

- Well positioned to drive long-term leadership in low-molecular-weight heparins (LMWH).
- Sales outside Spain decreased by 9% in Q1 2023 mainly due to the drop in LMWH international sales.
- Sales outside Spain represented 64% of operating revenue in Q1 2023.





Strong growth potential of Enoxaparin Biosimilar Becat®

Well-established network to minimize time-tomarket

Direct marketed in Germany, UK, Italy, Spain, Portugal and Poland

Approved in 26 countries in Europe and 32 in the Rest of the World Launched in 39 countries

Enoxaparin biosimilar Becat® Sales Ramp-up



Commercial Strategy



ROVI markets enoxaparin biosimilar Becat® directly in 9 European countries...



50-70% Market Share⁴

...the largest enoxaparin market with €1.3bn sales²

...which account for c.75% of the European market³

...of the reference product market

In the long-term,

biosimilars tend to

reach a...

ROVI launched its Enoxaparin biosimilar in Jordan in Q1 2023.

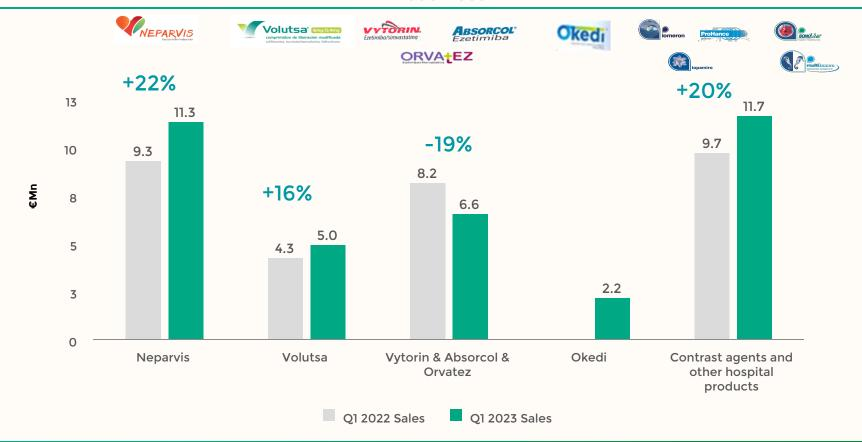


It will continue international expansion in other markets with strong growth potential through out-licensing agreements

€0.7 bn Q1 2020 MAT Market Sales²



Neparvis®, Volutsa® and Okedi® leading the growth of the specialty pharma business





Value added CMO services

CMO strategy

ROVI and Moderna will expand long-term collaboration:

- This new agreement, which has a term of ten years, includes a series of investments expected to allow the manufacturing capacity to increase across ROVI's facilities in Madrid, Spain.
- In addition to producing Moderna's COVID-19 vaccine, ROVI's platform could also be utilized to service future Moderna mRNA vaccine candidates.

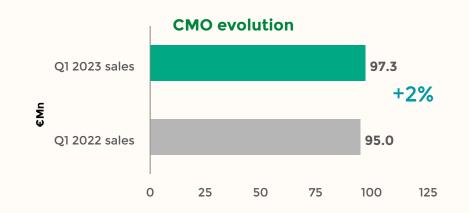
Packaging Excellence Centre in our Alcalá de Henares plant

State-of-the art installations

2 new high-speed blister lines.7 packaging lines fully dedicated to injectables.Total 14 packaging lines.

New capacities for our plants

Madrid	1 new state-of-the-art syringe filling line. Total 4 filling lines. 1 new automatic syringe inspection machine. Total 3 lines.
San Sebastián de los Reyes	high-speed syringe filling line. new state-of-the-art vial filling lines. Total 4 lines. new automatic vial inspection machine. Total 4 lines. new automatic vial packaging machine.
Granada	1 new line supporting production phases of the active substance of the MRNA vaccine.



CMO sales increased by 2% to €97.3 Mn in Q1 2023 as a result of:

- The booking of the income related to the production of the COVID-19 vaccine:
- The booking of the income related to the activities to prepare the plant for the COVID-19 vaccine production under the agreement with Moderna; and
- The reorientation of our contract manufacturing activities strategy towards high-value-added products.



ISM® Platform opens up new avenues of growth for ROVI

Overview

- Internally-developed and patented innovative drug-release technology, ISM®¹, which allows for the sustained release of compounds administered by injection
- Based on two separate syringes containing, respectively, (a) the drug and polymer (solid state) and (b) the solvent (liquid state)
- Potential wide applicability of ISM® technology to new chronic therapeutic areas, including psychiatry and oncology
- 505(b)⁽²⁾ path of approval for candidates leveraging ISM® technology

Product	Potential Indication	Current Situation	Key Milestones		
Risperidone-ISM [®] , monthly	Schizophrenia	Aproved	Marketed in Europe and in approval process in USA		
Letrozole ISM®, annual	Breast Cancer	Clinical development on hold	Phase I: Superior oestrogen suppression vs Femara®		
Letrozole LEBE, quarterly	Breast Cancer	Phase I			
Risperidone, quarterly	Schizophrenia	Preparing Phase I			
Concentrated on improving posology for already approved compounds, which benefits risk / reward profile					
Multiple FDA / GMP approved facilities to support the platform					

Key Company Highlights of ISM® Platform

1 Predictability	Pop PK ² model & simulations already validated for Risperidone-ISM [®] in Phase I & II Clinical Program	Expected high success rate in Phase III in new developments
2 Usability	Improved stability	No cold chain needed
3 Flexibility	Selecting the most convenient posology depending on clinical needs	From 1 to 12 months administration
4 Improved Clinical Management	Long-acting injection (1-12 months) plasma therapeutic levels from day 1	Rapid onset & sustained clinical effect
5 Vertical Integration	Technological barriers (e.g. power filling) Strong IP Manufacturing capabilities	Protected technology Fully integrated manufacturing plants

Outlook 2023



2023 operating revenue growth rate

Low-double-digit negative growth vs 2022 Positive growth of between 5% and 10% vs 2021

The key growth levers in 2023

Specialty Pharma Marketing of Okedi® in Europe LMWH franchise License agreements (Neparvis® and Volutsa®) Existing portfolio of specialty pharmaceuticals New product distribution licenses

CMO

New customers to be acquired

Agreement with Moderna

Capacity increase

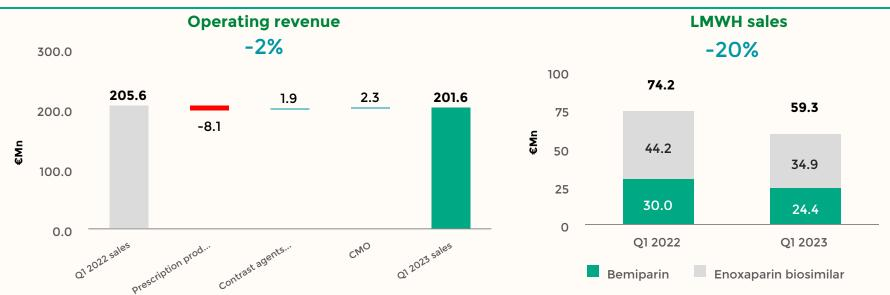
For 2023, ROVI is assuming a new post-pandemic scenario in which COVID-19 would foreseeably be a seasonal disease and, in principle, the vaccine would be administered once a year. For this reason, ROVI expects a stronger second half of the year compared to the first half regarding the CMO business. The first quarter of 2023 includes revenues linked to the production of vaccine in the fourth quarter of 2022. ROVI expects that the second quarter of 2023 will be the lowest quarter in terms of CMO sales. Nevertheless, the uncertainty related to the evolution of the disease is very high. It is not, therefore, possible to make a precise assessment of the impact that this new scenario could have on the CMO business. Likewise, under the terms of the agreement signed with Moderna in February 2022, ROVI is still investing in increasing the compounding, aseptic filling, inspection, labelling and packaging capacities at its facilities and expects them to be fully installed by the end of 2024. Taking account of the aforementioned guidance on a decrease in operating revenue in 2023, as well as the fact that ROVI will continue with its investment policy as stated, it is reasonable to expect that the Company's profits may also see a downward adjustment in 2023.



FINANCIAL RESULTS



Revenue impacted by fewer heparin orders from partners



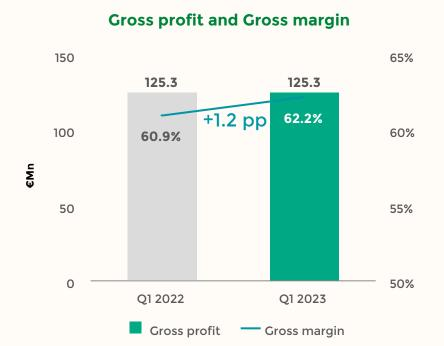
Operating revenue decreased by 2% to €201.6 Mn in the first post-pandemic quarter due to the 8% drop in the prescription-based pharmaceutical products that was partially offset by (i) the 2% increase in the CMO business and (ii) the 20% increase in the sales of contrast agents and other hospital products in Q1 2023.

Sales of LMWH decreased by 20% to €59.3 Mn in Q1 2023 due to fewer orders from partners compared to Q1 2022.

- Enoxaparin biosimilar sales decreased by 21% to €34.9 Mn and Bemiparin sales decreased by 19% to €24.4 Mn.
- In Q1 2022, enoxaparin biosimilar sales reached their peak, climbing to €44.2 Mn, almost €10 Mn higher than the average quarterly sales of the product in the last nine quarters.



Gross margin positively impacted by the CMO division



Gross margin impacts

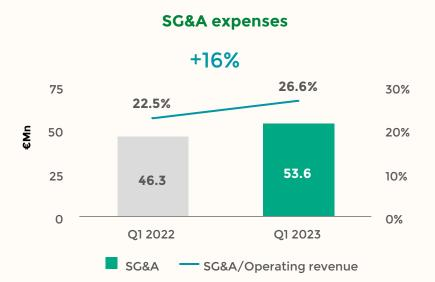
Gross profit remained stable at €125.3 Mn in Q1 2023.

Gross margin showed an increase of 1.2 p.p. from 60.9% in Q1 2022 to 62.2% in Q1 2023, mainly due to:

- the increase in the CMO business, which contributes higher margins to the Group sales; and
- the decrease in heparin sales through partners.



Cost control and commitment to R&D





- An increase in expenses related to the CMO business; and
- An increase in expenses due to the Okedi[®] launch in Europe.

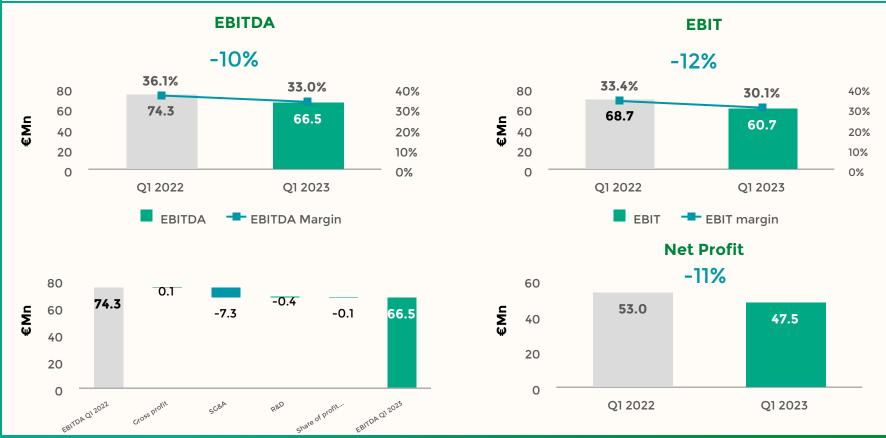


R&D expenses increased 9% to €5.2 Mn in Q1 2023. These expenses are related to:

- Preparing the development of the next phase of Letrozole LEBE; and
- Development of a new formulation of Risperidone-ISM® for a 3-monthly injection.

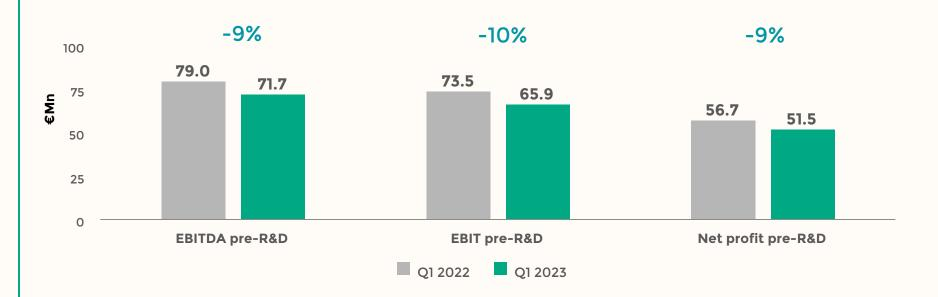


EBITDA, EBIT & Net Profit analysis





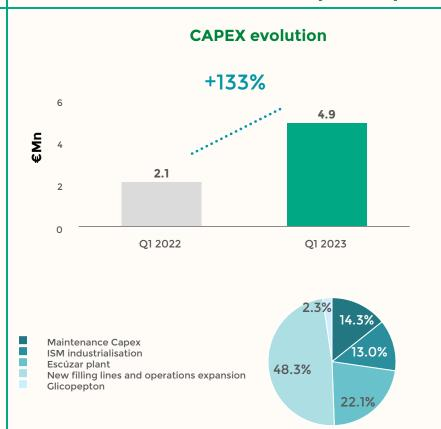
PRE-R&D analysis

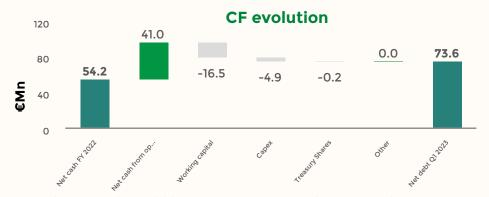


- EBITDA "pre-R&D" decreased by 9%, from €79.0 Mn in Q1 2022 to €71.7 Mn in Q1 2023.
- EBIT "pre-R&D" decreased by 10%, from €73.5 Mn in Q1 2022 to €65.9 Mn in Q1 2023.
- **Net profit "pre R&D"** decreased by 9%, from €56.7 Mn in Q1 2022 to €51.5 Mn in Q1 2023.



Capital expenditure and Cash Flow





CF from operating activities decreased to €24.5 Mn in Q1 2023 mainly due to:

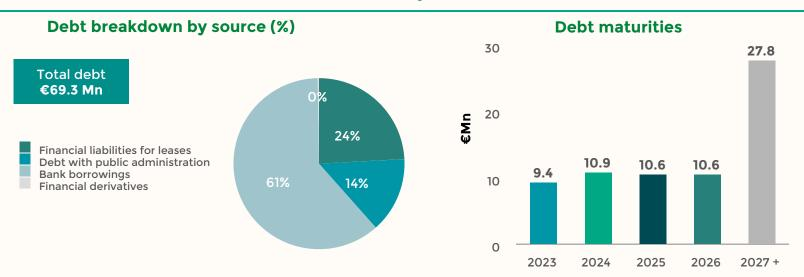
- Decrease of €7.8 Mn in profit before income tax;
- Booking of €-22.5 Mn under the "Cash flow from provision of manufacturing services" caption in Q1 2023 due to the allocation of more revenue to the income statement than payments received, compared to the €44.1 Mn in Q1 2022;
- Decrease of €12.3 Mn in the "inventory" item in Q1 2023 compared to a decrease of €1.7 Mn in Q1 2022; and
- Decrease of €29.8 Mn in the "trade and other payables" item in Q1 2023, compared to an increase of €8.3 Mn in Q1 2022.

ROVI invested €4.9 Mn in Q1 2023 and the main investments projects are:

- ISM® Industralization
- Escúzar plant
- New filling lines and operations expansion
- Glicopepton



Debt analysis



- Debt with public administration represented 14% of total debt, with 0% interest rate.
- Net cash of €73.6 Mn as of 31 March 2023 vs €54.2 Mn as of 31 December 2022.
- ROVI will put a proposal to the Ordinary General Meeting for distribution of a dividend of 1.2938 euros per share charged to the 2022 profit and retained earnings. This proposed dividend would mean an increase of 35% on the dividend charged to the 2021 profit (€0.9556/share) and represents 35% of the net profit for 2022 attributed to the parent company.



News flow 2023

		Sales of biosimilar of Enoxaparin		
	Specialty pharma	Additional new products to be launched in 2023		
		Granting by the competent local authorities of the marketing authorisation of an Enoxaparin biosimilar outside Europe		
	СМО	New contracts in the contract manufacturing area Evolution of Moderna's vaccine manufacturing		
	ISM [®] technology platform	Marketing of Okedi [®] in Europe Marketing authorization for Risperidone ISM [®] in USA		
		Clinical development of a new three-monthly formulation of letrozole (Letrozole LEBE)		
		Starting a Phase I clinical trial of Risperidone for a 3-monthly injection		



Alternative performance measures

This presentation may include certain Alternative Performance Measures ("APMs") not prepared under IFRS-EU and not reviewed or audited by either the Company's auditors or an independent expert. Furthermore, the way in which the Group defines and calculates these measures may differ from the way in which other companies calculate similar measures. Consequently, they may not be comparable.

In accordance with the Guide issued by the European Securities and Markets Authority (ESMA), which has been in force since 3 July, 2016 and concerns the transparency of APM, ROVI sets out below information on the APMs that it considers significant:

- Operating revenue refers to revenue.
- Gross profit calculated as revenue plus the recognition of government grants on non-financial non-current assets and other less change in inventories of finished goods and work in progress and raw materials and consumables used.
- Gross margin calculated as gross profit divided by operating revenue.
- EBITDA calculated as profit before interest, taxes, impairment, depreciation and amortization.
- EBIT calculated as profit before taxes and interest.
- Net profit refers to profit for the period.
- · Capex refers to purchases of intangible assets and purchases of property, plant and equipment.
- Gross cash position composed of equity securities, plus deposits, plus financial derivatives plus cash and cash equivalents.
- Net debt/cash composed of equity securities, plus deposits, plus financial derivatives, plus cash and cash equivalents, less current and non-current financial debt.
- EBITDA, EBIT and Net profit "pre-R&D" calculated excluding R&D expenses in Q1 2023 and Q1 2022.



For further information, please contact:

Juan López-Belmonte Chairman and Chief Executive Officer www.rovi.es

Javier López-Belmonte Deputy Chairman and Chief Financial Officer www.rovi.es

Marta Campos Head of Investor Relations +34 91 2444422 mcampos@rovi.es www.rovi.es

Beatriz de Zavala Investor Relations Analyst bdezavala@rovi.es www.rovi.es

